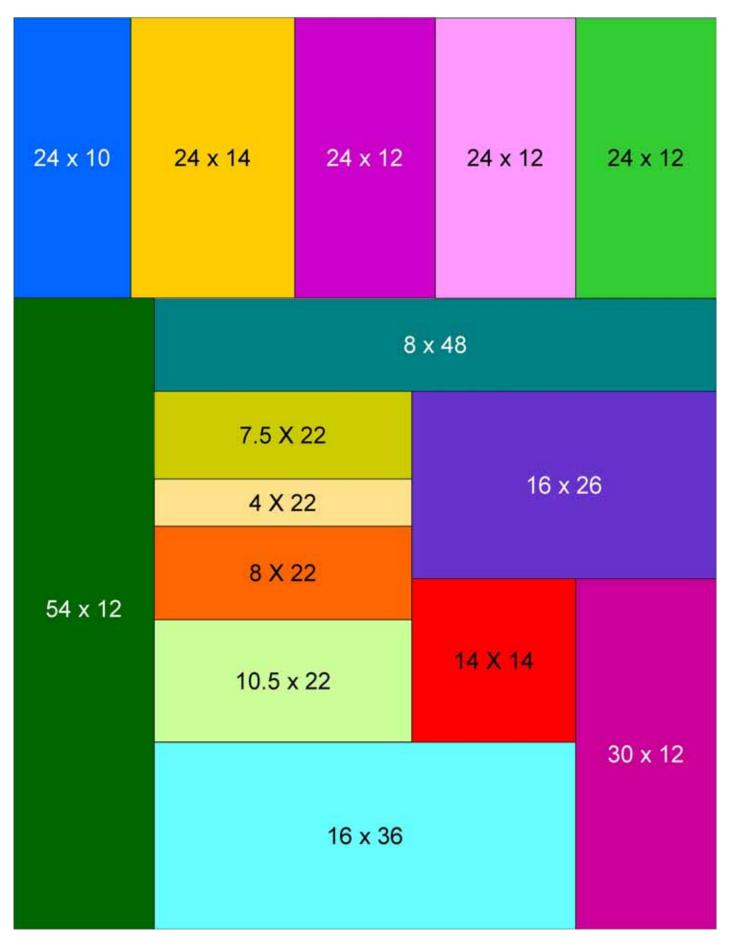
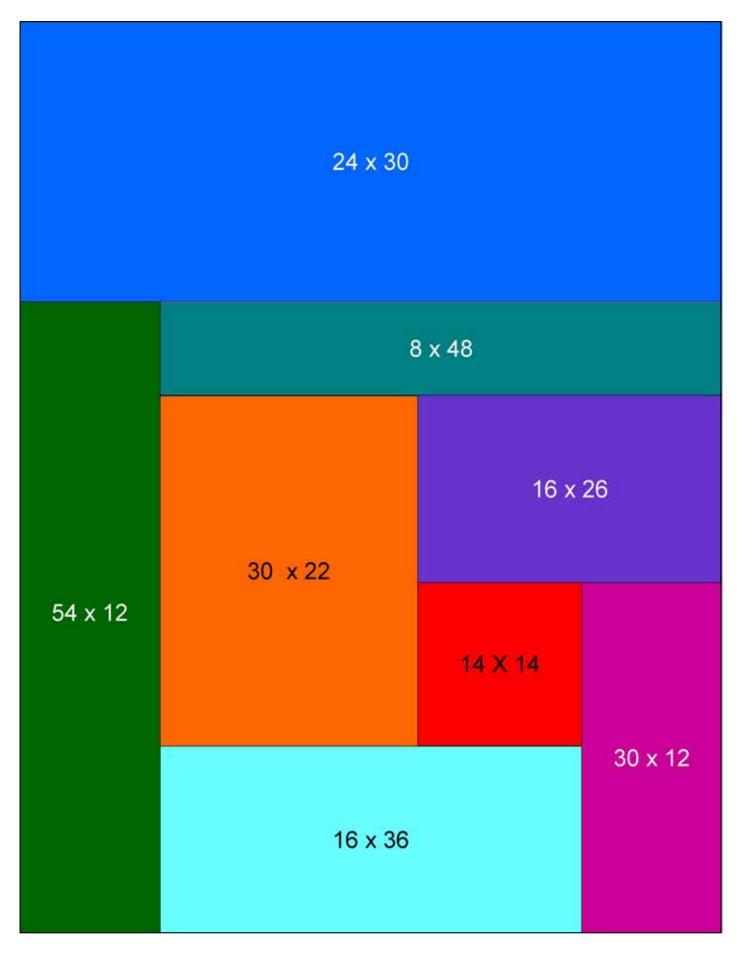
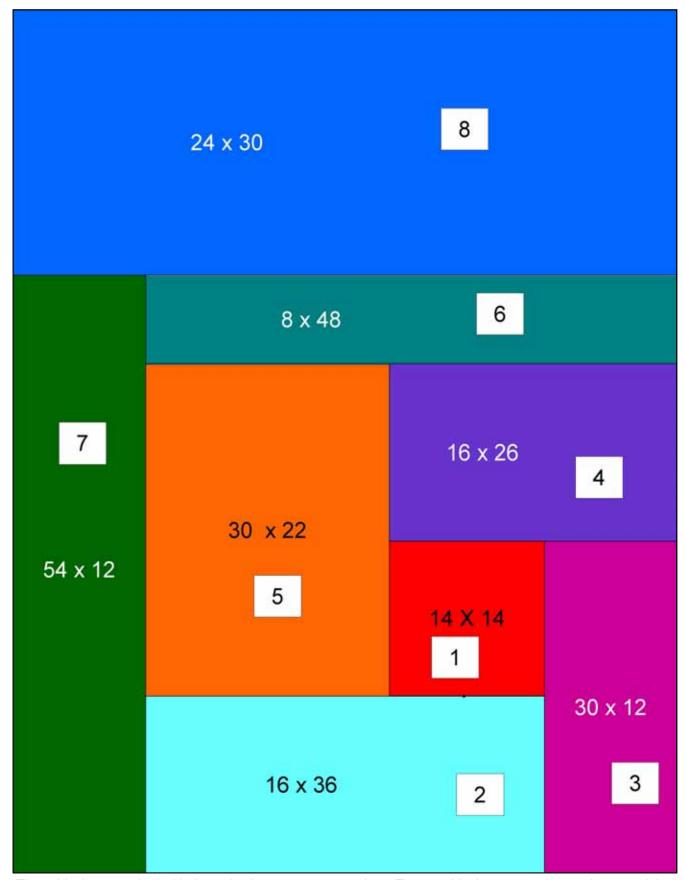
ANGRY BEAVERS 2 PUR- PLE	CO SELECT T GRAY 12 X 14		DLC X STICKS BLUE  8 X 12  DLC SICKLE RED  16 X 12		ONE WORLD ONE GAME	VAILARGYLE 7 X 12
14 X 10						маммотн 9 X 12
FLAMING FLAMINGOS 7 X 10 SALLY 3 X 10	DLC HORIZONTAL STICK GREEN/ 12 X 14				PEACE LOVE LAX BLUE 12 X 12	DLC LICENSE PLATE GREEN 8 X 12
DLC BUS 12 X 12	ANGRY BEAVERS SHOOT 8 X 12	ER	DICK'S 8 X 12		SPARTANS BLACK B X 12	OUTLAWS WHITE 8 X 12
AREA 51 15 X 12	JOHNS HOPKINS SWEAT 7.5 X 12		CROSSE HELMET 7.5X 10	DLC JERSEY WITH NUMBER GOL		DLC SOUP CAN RED
	CASSIDY 09 4 X 10  ANGRY BEAVERS GOLD		BREAKAWAY BLACK 4 X 12  LAX CURES			16 X 11
CANADA BACK 12 X 12	DLC SHOE RED 10.5 X 14.5		8x 12 FLAG 5 X 7.5		TABASCO LARGE:	CANADA FRONT 11 X 12
DENVER LACROSSE CLUB BLUE			LEOPARD 5 X 7.5			COLORADO SELECT WHITE 8 x 12
11 x 12	SPARTANS PURPLE/WHI WITH NUM 12 x 12		DLC MILE HIGH RED WITH NO SMALL 16 x 12		LAX ADDICT 9 X 12	DLC X LAX STICKS MAROON
ROCK THE BOX FRONT 6 X 12	NASH #8 4 x 12				VAIL SWEATSHIRT 7 x 12	11 X 12

Sew the block of each color together.



Sew the top row together. Then sew the four 22" wide blocks together vertically.





These block are marked with the order they are sewn together. First sew blocks 1-5 togethere using a partial seam:

Sew block 2 to block one using a partial seam. Add block 3 to this. Add block 4 and then block 5 (keeping block 2 our of the way). Then complete the partial seam across block 1 and block 5.

Then add the rest of blocks 6-8.