
Gift Box


I saw this on Oregon Public Broadcasting...VERY simple to make! People wrote me and asked for a tutorial....in one hour I had it made -- INCLUDING taking the pictures!!!

The original video said to use grosgrain ribbon. I only had regular ribbons on hand. I'm going to use fray-check on the ends to keep them from unraveling.

You can make any size box you want....and adjust the sides to what size suits you. I refolded my fat-quarters to make them fit nicely. ENJOY!






















Lay the ribbon on the line you drew and stitch with decorative stitch. Sew from the topstitch line to the topstitch line!

I glued my ribbon down so it wouldn't slip on me.



